

# R35-2010BB100R0Fx1QG

#### -w-Product Features

-w-Specifications

Case Size	Std. Resistance
2010	100Ω

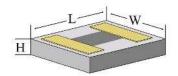
#### -w-Mechanical Dimensions

L = 0.020"  $\pm 0.002$ "  $(0.508 \text{mm} \pm 0.051 \text{mm})$ W = 0.010"  $\pm 0.001$ " (0.254mm  $\pm 0.051$ mm)

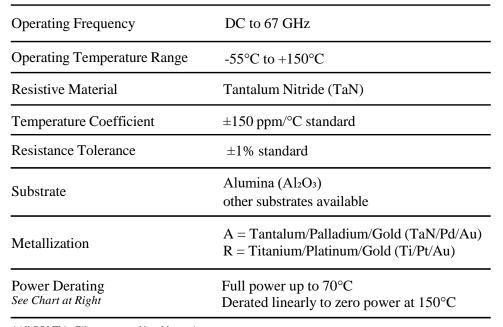
H = 0.010"  $\pm 0.001$ " (0.254mm  $\pm 0.025$ mm)



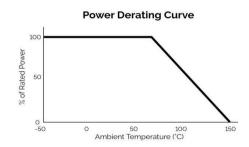
Style: 1 Recessed Pad



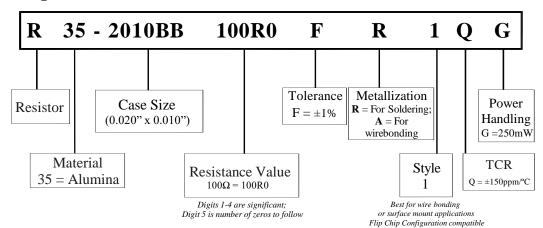
1% standard tolerance (other tolerances available)



<sup>\*</sup>All PPI Thin Film parts are Non-Magnetic



### -w-Part Numbering





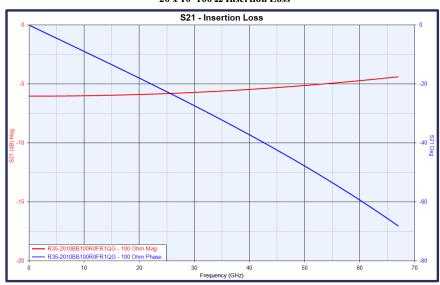
sales@passiveplus.com



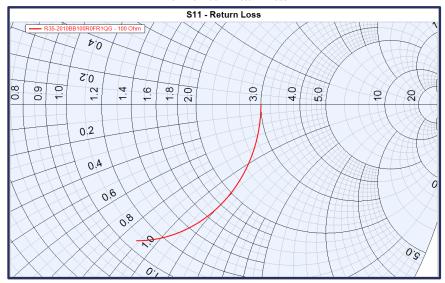
# R35-2010BB100R0Fx1QG

### -w-Performance Curves - Insertion and Return Loss Charts

20 x 10 100 Ω Insertion Loss



 $20 \times 10 \ 100 \Omega$  Return Loss



## -w-Simulated Test Conditions / Pad Dimensions / Dielectric

Modelithics calculated data for 50 Ohm and 100 Ohm resistors from 0.1 to 67.0 GHz on 4 mil Rogers 4350B, Dielectric constant = 4.15. The pad dimensions used to develop the datasheet plots were: Length = 4.0 (0.102), Width = 10.0 (0.254), Gap = 13.0 (0.330). Units in mil (mm). Reference planes were at the pad edges.

### -w-Packaging

Parts are available in Waffle Packs and Tape & Reel. Contact PPI for additional packaging options.

